



# Weekly Report on the Epidemiology of COVID-19 in Ireland Week 50, 2021

Health Protection Surveillance Centre, HPSC COVID-19 Epidemiology Team, 20/12/2021

#### Please note:

- The epidemiological weeks in this report, run from Sunday to Saturday. Please refer to the <u>HPSC website</u> for a complete list of epidemiological weeks with start and end dates for 2020/2021.
- Reference dates:
  - Week 10, 2020 (1st to 7th March 2020) the beginning of the pandemic in Ireland, also the start of the first wave
  - Week 32, 2020 (2<sup>nd</sup> to 8<sup>th</sup> August 2020) the beginning of the 2<sup>nd</sup> wave
  - Week 48, 2020 (22<sup>nd</sup> to 28<sup>th</sup> November 2020) the beginning of the 3<sup>rd</sup> wave
  - Week 26, 2021 (27<sup>th</sup> June to 3<sup>rd</sup> July 2021) the beginning of the 4<sup>th</sup> wave
  - Week 50 2021 (12th December to 18th December 2021) most recent epidemiological week
- Data for this report is based on cases notified on the Computerised Infectious Disease Reporting (CIDR) up to the 18th December
- Data was extracted from CIDR system on 20/12/2021
- Data are provisional and subject to ongoing review, validation and update. As a result, figures in this report may differ from previously published figures.

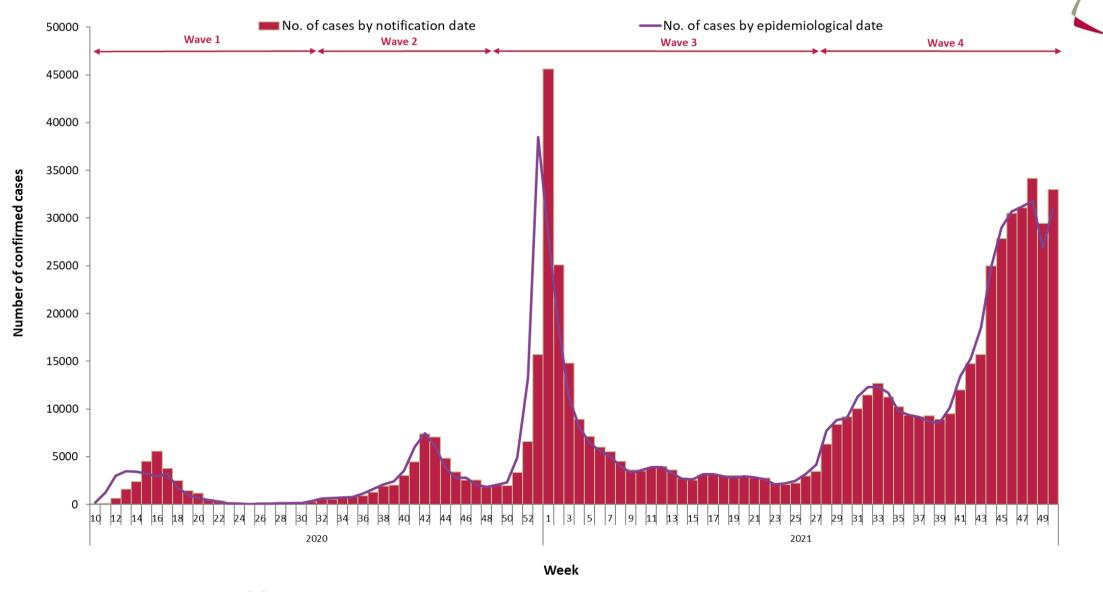
#### Summary characteristics of COVID-19 cases notified in Ireland



|   | (week 10, | otal<br>2020-week<br>2021 ) | Week   | 50, 2021 |
|---|-----------|-----------------------------|--------|----------|
|   | Number    | Percent                     | Number | Percent  |
| Total number of confirmed cases                           | 656,589   |                             | 33,012 |          |
| Incidence rate of confirmed cases per 100,000 population  | 13788.5   |                             | 693.3  |          |
| Number of cases hospitalised                              | 21,430    | 3.3                         | 262*   | 0.8      |
| Number of cases admitted to ICU                           | 2,267     | 0.3                         | 9*     | 0.03     |
| Number of deaths among confirmed cases                    | 5,600     | 0.9                         | 8*     | 0.02     |
| Case fatality ratio (CFR %)                               | 0.9       |                             | 0.02   |          |
| Incidence rate of confirmed deaths per 100,000 population | 117.6     |                             | 0.17   |          |
| Males   | 321,954   | 49.0                        | 16,513 | 50.0     |
| Females   | 334,231   | 50.9                        | 16,436 | 49.8     |
| M:F ratio   | 0.96      |                             | 1.00   |          |
| Median (years)  | 33        |                             | 31     |          |
| Mean age (years)  | 35        |                             | 32     |          |
| Age range (years)   | 0-108     |                             | 0-99   |          |

<sup>\*</sup> The number of cases hospitalised, cases admitted to ICU and deaths described in the above table relate only to COVID-19 cases who were notified during this reporting period, and where the outcome is known at the time of reporting. It does not reflect all hospitalisations, ICU admissions and deaths related to COVID-19 which occurred during the period covered by the report. It also does not reflect the final number of cases hospitalised, admitted to ICU or deaths for these cases notified during this period as the outcome may not yet have occurred, or is yet to be notified

#### **Epidemic curve of COVID-19 cases notified in Ireland**



**Figure 1:** Number of confirmed COVID-19 cases by notification week and <u>epidemiological date</u> in Ireland between week 10, 2020 and week 50, 2021

Data source: CIDR, December 20th 2021

#### Epidemic curve of COVID-19 cases notified in Ireland during the 4th wave



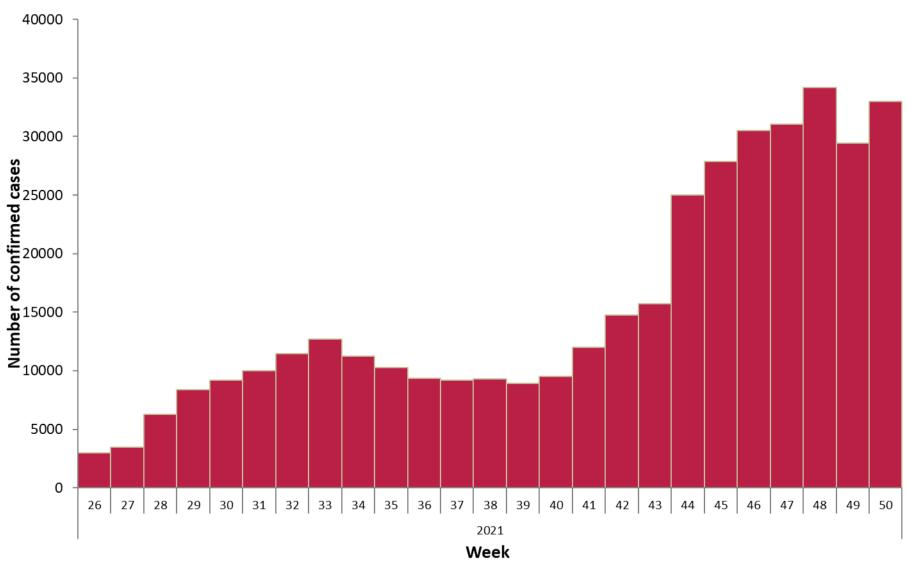


Figure 2: Number of confirmed COVID-19 cases by notification week in Ireland for the 4th wave from week 26, 2021 to week 50, 2021

# Summary characteristics of COVID-19 cases notified in Ireland during the latest epidemiological week

**Table 1:** Characteristics of confirmed COVID-19 cases notified in Ireland during week 50, 2021

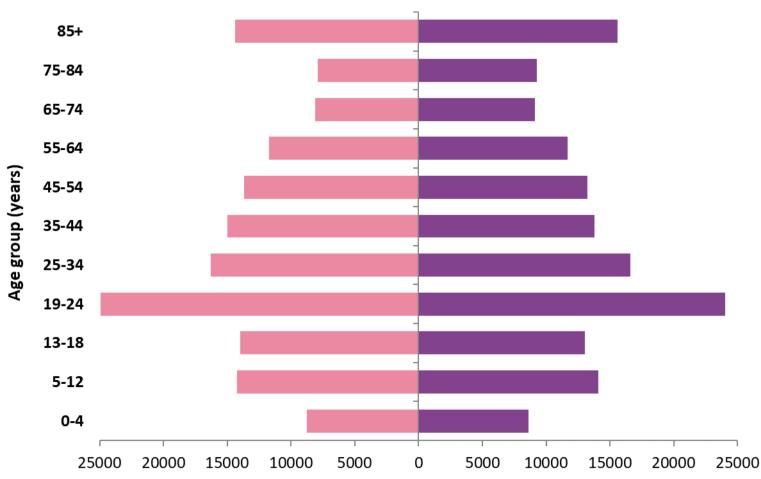
| Characteristic                  |                    | Week 50 | Percent |
|---------------------------------|--------------------|---------|---------|
| Total number of confirmed cases |                    | 33,012  | 100     |
| Sex                             | Male:Female ratio  | 1.00    |         |
|                                 | Male               | 16,513  | 50.0    |
|                                 | Female             | 16,436  | 49.8    |
|                                 | Unknown            | 63      | 0.2     |
| Age                             | Mean age (years)   | 32      |         |
|                                 | Median age (years) | 31      |         |
|                                 | Age range (years)  | 0-99    |         |
|                                 | 0-4 yrs            | 1607    | 4.9     |
|                                 | 5-12 yrs           | 4,726   | 14.3    |
|                                 | 13-18 yrs          | 1,955   | 5.9     |
|                                 | 19-24 yrs          | 3,780   | 11.5    |
|                                 | 25-34 yrs          | 6,866   | 20.8    |
|                                 | 35-44 yrs          | 6,265   | 19.0    |
|                                 | 45-54 yrs          | 4,105   | 12.4    |
|                                 | 55-64 yrs          | 2,439   | 7.4     |
|                                 | 65-74 yrs          | 942     | 2.9     |
|                                 | 75-84 yrs          | 224     | 0.7     |
|                                 | 85+ yrs            | 103     | 0.3     |
|                                 | Unknown            | 0       | 0.0     |

#### Age and sex pyramid for COVID-19 cases notified in Ireland



**Figure 3a:** Cumulative age and sex-specific incidence rates of confirmed COVID-19 cases per 100,000 population notified in Ireland between week 10, 2020 and week 50, 2021

(excluding 82 cases for whom age is unknown, 403 cases for whom sex is unknown and one case for whom both are unknown)



Cumulative age- and sex-specific rate per 100,000 population from week 10, 2020 to week 50, 2021

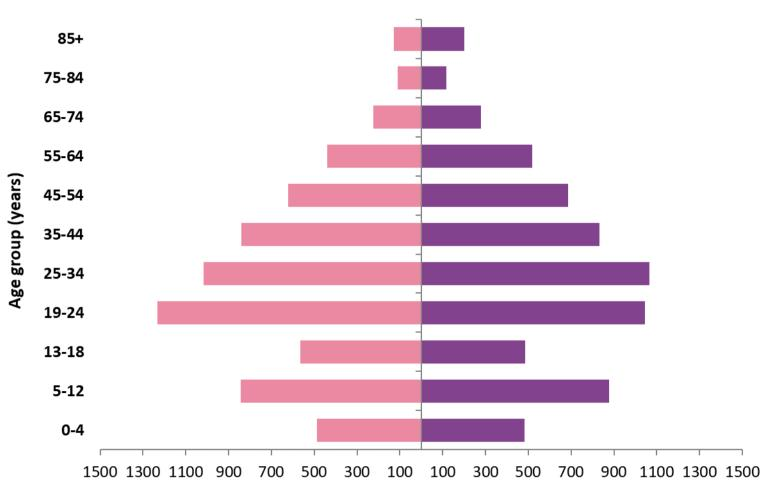
■ Female ■ Male

# Age and sex pyramid for COVID-19 cases notified in Ireland for the latest epidemiological week



**Figure 3b:** Cumulative age and sex-specific incidence rates of confirmed COVID-19 cases per 100,000 population notified in Ireland during week 50, 2021

(excluding 63 cases for whom sex is unknown)

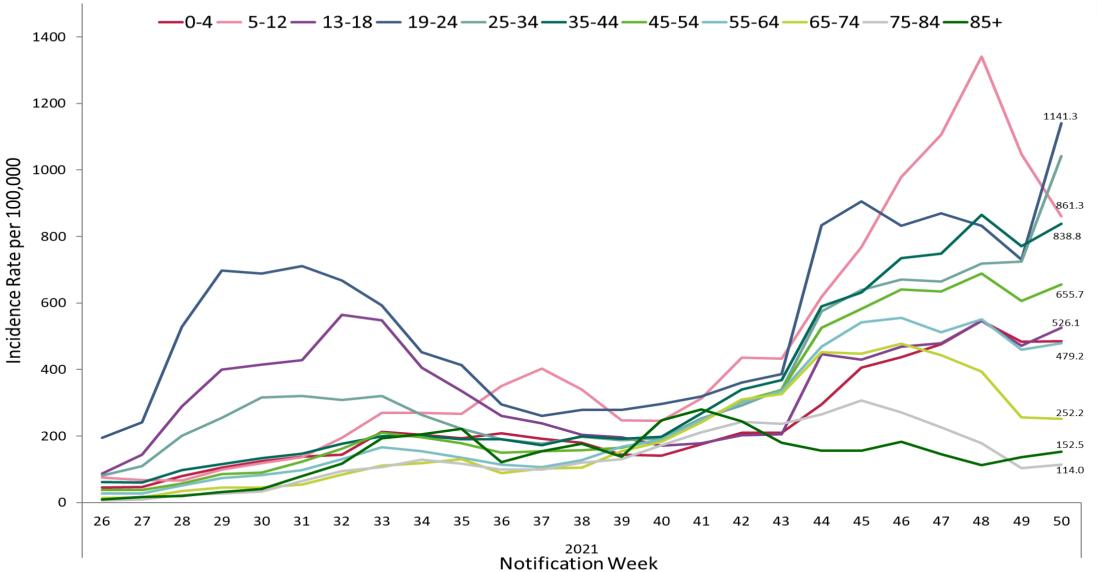


Cumulative age- and sex-specific rate per 100,000 population for week 50, 2021

■ Female ■ Male

#### Incidence rates by age group for COVID-19 cases notified in Ireland during the 4th wave





**Figure 4:** Weekly age-specific incidence rates of confirmed COVID-19 cases per 100,000 population in Ireland for the 4<sup>th</sup> wave from week 26, 2021 to week 50, 2021

# Incidence by age groups for COVID-19 cases notified in Ireland during the 4th wave



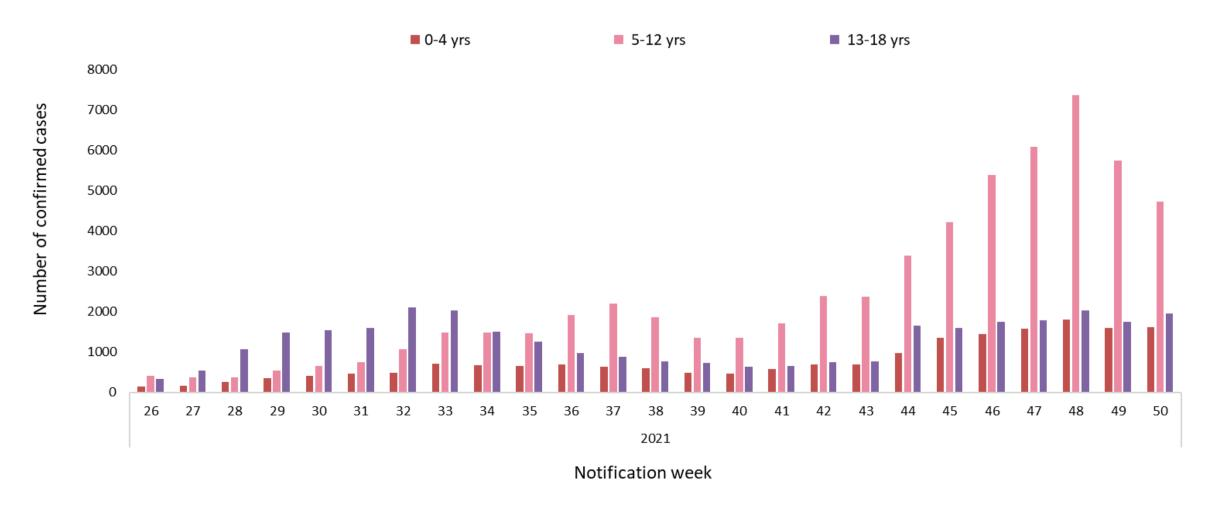
|      | Age Range                     |       |        |       |        |        |       |       |       |       |       |       |          |
|------|-------------------------------|-------|--------|-------|--------|--------|-------|-------|-------|-------|-------|-------|----------|
|      |                               | 0-4   | 5-12   | 13-18 | 19-24  | 25-34  | 35-44 | 45-54 | 55-64 | 65-74 | 75-84 | 85+   | National |
|      | 26                            | 45.5  | 74.5   | 86.7  | 194.7  | 80.8   | 61.2  | 38.2  | 27.1  | 13.9  | 6.6   | 8.9   | 62.3     |
|      | 27                            | 46.8  | 67.1   | 144.0 | 241.5  | 109.8  | 60.1  | 37.9  | 27.3  | 14.7  | 9.2   | 16.3  | 73.3     |
|      | 28                            | 79.9  | 66.7   | 288.8 | 528.7  | 200.0  | 97.6  | 57.3  | 50.3  | 34.8  | 21.9  | 19.2  | 132.4    |
|      | 29                            | 105.6 | 98.6   | 399.4 | 698.1  | 254.8  | 115.5 | 85.9  | 73.5  | 44.7  | 27.0  | 31.1  | 176.1    |
|      | 30                            | 124.0 | 118.5  | 415.0 | 688.4  | 315.3  | 133.2 | 90.2  | 82.3  | 45.5  | 33.1  | 40.0  | 193.3    |
|      | 31                            | 138.2 | 137.1  | 428.2 | 711.3  | 320.1  | 146.9 | 122.8 | 98.0  | 54.3  | 64.1  | 79.9  | 210.4    |
|      | 32                            | 144.2 | 194.1  | 563.8 | 668.2  | 308.3  | 177.0 | 161.5 | 129.7 | 84.1  | 94.1  | 116.9 | 240.6    |
|      | 33                            | 213.0 | 269.2  | 547.6 | 593.0  | 320.1  | 198.6 | 209.4 | 166.0 | 111.6 | 106.9 | 193.9 | 266.5    |
|      | 34                            | 203.9 | 268.8  | 406.1 | 452.3  | 263.1  | 200.8 | 195.5 | 153.8 | 118.6 | 128.8 | 205.8 | 235.9    |
|      | <del>≼</del> 35               | 194.0 | 265.9  | 335.3 | 413.6  | 222.2  | 190.7 | 177.6 | 135.0 | 129.8 | 117.0 | 222.0 | 215.7    |
| _    | Notification Week 38 38 39 40 | 207.8 | 350.5  | 261.0 | 295.6  | 189.6  | 189.9 | 149.5 | 114.0 | 89.2  | 98.7  | 121.4 | 196.4    |
| 2021 | ⊆ 37                          | 191.8 | 402.0  | 237.6 | 260.3  | 176.1  | 172.2 | 154.3 | 105.9 | 101.5 | 98.2  | 153.9 | 193.5    |
| •    | . <del>S</del> 38             | 179.8 | 340.1  | 203.5 | 278.1  | 197.0  | 199.0 | 157.2 | 127.9 | 105.2 | 120.6 | 176.2 | 195.5    |
|      | <u>:</u> 39                   | 143.9 | 247.0  | 195.9 | 278.1  | 187.1  | 191.1 | 164.7 | 167.6 | 153.7 | 129.8 | 137.7 | 187.9    |
|      | <b>∮</b> 40                   | 140.9 | 245.5  | 171.2 | 295.9  | 193.5  | 198.2 | 189.9 | 188.4 | 183.4 | 172.5 | 247.2 | 200.1    |
|      | 41                            | 175.0 | 312.7  | 177.6 | 318.2  | 252.7  | 268.6 | 245.0 | 248.5 | 240.4 | 211.2 | 279.8 | 251.7    |
|      | 42                            | 209.6 | 435.8  | 202.9 | 360.5  | 292.1  | 339.8 | 305.7 | 300.8 | 310.3 | 242.7 | 244.2 | 309.6    |
|      | 43                            | 209.6 | 432.7  | 204.8 | 386.8  | 339.2  | 368.9 | 338.3 | 335.0 | 325.8 | 236.1 | 179.1 | 330.3    |
|      | 44                            | 295.0 | 618.4  | 445.9 | 834.5  | 575.1  | 590.6 | 525.4 | 469.2 | 451.7 | 265.6 | 155.4 | 524.7    |
|      | 45                            | 405.7 | 767.3  | 429.2 | 905.2  | 638.9  | 632.1 | 581.7 | 542.7 | 447.1 | 306.9 | 155.4 | 585.1    |
|      | 46                            | 437.1 | 979.4  | 468.8 | 832.4  | 670.9  | 735.1 | 640.2 | 555.8 | 477.9 | 271.2 | 182.1 | 640.8    |
|      | 47                            | 475.7 | 1106.6 | 478.8 | 869.2  | 665.0  | 749.1 | 634.3 | 511.4 | 442.8 | 226.5 | 145.1 | 652.5    |
|      | 48                            | 546.0 | 1340.8 | 546.8 | 832.7  | 718.2  | 865.6 | 689.2 | 550.9 | 394.4 | 177.6 | 112.5 | 717.8    |
|      | 49                            | 482.9 | 1047.8 | 472.0 | 730.7  | 725.2  | 771.1 | 606.0 | 459.4 | 256.5 | 103.8 | 136.2 | 618.5    |
|      | 50                            | 484.7 | 861.3  | 526.1 | 1141.3 | 1041.2 | 838.8 | 655.7 | 479.2 | 252.2 | 114.0 | 152.5 | 693.3    |

Age Range

**Figure 5:** Heat map of weekly age-specific incidence rates of confirmed COVID-19 cases per 100,000 population in Ireland for the 4<sup>th</sup> wave between week 26, 2021 and week 50, 2021

## COVID-19 cases in children 18 years and under by notification date

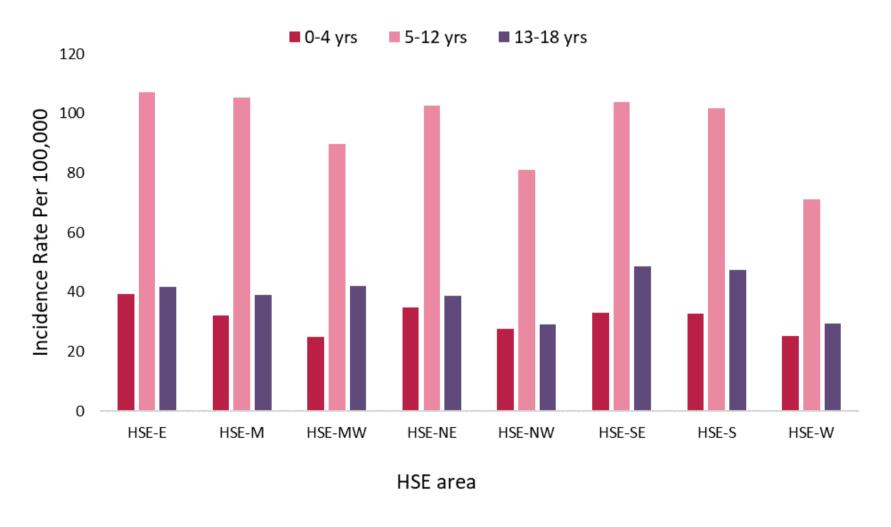




**Figure 6a:** Weekly number of age-specific confirmed COVID-19 cases by notification week in Ireland for the 4<sup>th</sup> wave between week 26, 2021 and week 50, 2021

### **COVID-19** incidence rate by HSE area in children 18 years and under



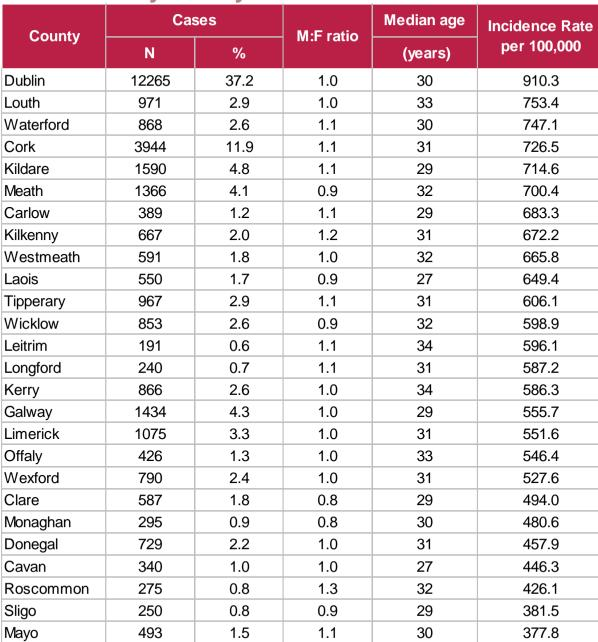


**Figure 6b:** Age-specific incidence rates of confirmed COVID-19 cases per 100,000 population, by HSE area, notified in Ireland during week 50, 2021

Characteristics for COVID-19 cases notified in Ireland by county for the latest

epidemiological week

**Table 2:** Characteristics of confirmed COVID-19 cases by county notified in Ireland, during week 50, 2021





### Incidence rates by county for COVID-19 cases notified in Ireland during the 4th wave



|                                  |          | Carlow         | Cavan | Clare          | Cork           | Donegal        | Dublin         | Galway         | Kerry          | Kildare        | Kilkenny       | Laois          | Leitrim        | Limerick       | Longford       | Louth          | Mayo           | Meath          | Monaghan       | Offaly | Roscommon      | Sligo          | Tipperary      | Waterford      | Westmeath      | Wexford        | Wicklow        | National       |
|----------------------------------|----------|----------------|-------|----------------|----------------|----------------|----------------|----------------|----------------|----------------|----------------|----------------|----------------|----------------|----------------|----------------|----------------|----------------|----------------|--------|----------------|----------------|----------------|----------------|----------------|----------------|----------------|----------------|
|                                  | 26       | 14.1           | 40.7  | 48.0           | 19.7           | 215.5          | 89.5           | 29.1           | 33.9           | 51.2           | 23.2           | 57.9           | 18.7           | 81.1           | 34.3           | 66.0           | 37.5           | 60.0           | 31.0           | 42.3   | 91.4           | 76.3           | 21.9           | 104.2          | 72.1           | 28.7           | 35.1           | 62.3           |
|                                  | 27       | 49.2           | 51.2  | 38.7           | 29.3           | 212.3          | 96.1           | 50.8           | 63.0           | 79.1           | 40.3           | 42.5           | 34.3           | 121.1          | 29.4           | 94.7           | 76.6           | 72.3           | 58.6           | 55.2   | 85.2           | 125.1          | 23.2           | 36.2           | 66.5           | 48.8           | 43.5           | 73.3           |
|                                  | 28       | 131.7          | 114.2 | 70.7           | 75.5           | 392.0          | 166.0          | 129.8          | 94.1           | 135.7          | 48.4           | 129.9          | 93.6           | 125.2          | 46.5           | 296.4          | 117.2          | 129.2          | 107.5          | 115.4  | 128.6          | 91.6           | 48.3           | 57.7           | 90.1           | 56.1           | 118.7          | 132.4          |
|                                  | 29       | 202.0          | 152.3 | 70.7           | 118.4          | 533.3          | 191.5          | 259.2          | 124.6          | 165.4          | 69.5           | 278.6          | 246.5          | 140.6          | 127.2          | 249.8          | 196.2          | 160.0          | 236.2          | 114.2  | 170.4          | 145.0          | 99.7           | 80.9           | 118.3          | 90.2           | 171.3          | 176.1          |
|                                  | 30       | 130.0          | 179.8 | 105.2          | 120.5          | 378.2          | 220.3          | 283.7          | 199.7          | 137.1          | 99.8           | 178.3          | 234.1          | 190.9          | 124.8          | 377.9          | 301.1          | 178.9          | 252.5          | 94.9   | 232.4          | 212.1          | 127.9          | 105.0          | 143.1          | 92.8           | 157.3          | 193.3          |
|                                  | 31       | 172.1          | 233.7 | 144.8          | 163.0          | 321.0          | 238.7          | 303.4          | 205.1          | 152.4          | 105.8          | 181.8          | 159.2          | 178.6          | 181.0          | 269.2          | 314.2          | 189.7          | 351.9          | 170.6  | 292.8          | 175.5          | 129.1          | 125.7          | 149.8          | 173.0          | 193.8          | 210.4          |
|                                  | 32       | 205.5          | 466.0 | 137.2          | 149.2          | 578.5          | 247.6          | 295.7          | 203.1          | 202.7          | 145.1          | 194.8          | 190.4          | 189.8          | 156.6          | 244.4          | 315.7          | 214.8          | 650.0          | 201.4  | 444.7          | 285.3          | 168.0          | 171.3          | 287.3          | 187.0          | 181.1          | 240.6          |
|                                  | 33       | 226.6          | 740.4 | 155.7          | 191.0          | 598.6          | 253.2          | 256.1          | 286.4          | 204.5          | 135.0          | 230.2          | 215.3          | 296.6          | 208.0          | 373.2          | 272.8          | 240.5          | 829.2          | 202.7  | 379.6          | 196.8          | 296.5          | 218.6          | 252.3          | 167.6          | 183.3          | 266.5          |
| ¥                                | 34       | 175.6          | 504.1 | 131.3          | 163.2          | 557.2          | 214.9          | 239.9          | 305.3          | 181.1          | 199.5          | 126.3          | 330.8          | 253.0          | 327.8          | 236.6          | 287.3          | 231.7          | 775.4          | 238.6  | 350.1          | 273.1          | 246.9          | 158.4          | 210.7          | 146.3          | 163.6          | 235.9          |
| 9ek                              | 35       | 230.1          | 338.7 | 194.4          | 185.3          | 498.1          | 207.6          | 193.8          | 225.4          | 151.5          | 166.3          | 211.3          | 405.7          | 228.8          | 259.3          | 262.3          | 245.2          | 196.4          | 495.2          | 225.8  | 311.4          | 172.4          | 184.9          | 99.0           | 167.8          | 156.3          | 162.2          | 215.7          |
| We                               | 36       | 216.0          | 287.5 | 149.8          | 130.6          | 410.2          | 223.3          | 171.7          | 142.2          | 171.2          | 168.3          | 263.3          | 230.9          | 180.1          | 305.8          | 240.5          | 212.2          | 193.8          | 478.9          | 219.3  | 233.9          | 148.0          | 137.3          | 127.4          | 152.1          | 108.9          | 102.5          | 196.4          |
| _                                | 37       | 242.4          | 215.3 | 140.6          | 144.2          | 389.5          | 211.0          | 119.7          | 173.3          | 196.4          | 163.3          | 229.1          | 143.6          | 193.9          | 215.3          | 322.8          | 185.4          | 234.3          | 430.1          | 160.3  | 159.6          | 135.8          | 162.3          | 148.9          | 201.6          | 145.6          | 74.4           | 193.5          |
| 2021<br>tion                     | 38       | 254.7          | 244.2 | 109.4          | 146.4          | 321.6          | 234.2          | 144.5          | 146.2          | 247.6          | 140.1          | 186.5          | 227.8          | 203.7          | 249.6          | 239.0          | 252.9          | 209.2          | 296.5          | 136.0  | 141.0          | 151.1          | 144.8          | 169.6          | 187.0          | 82.8           | 95.5           | 195.5          |
| cai                              | 39       | 274.0          | 261.2 | 186.0          | 142.2          | 282.0          | 200.8          | 156.9          | 257.3          | 163.6          | 108.8          | 165.3          | 218.4          | 223.7          | 393.9          | 161.4          | 113.4          | 212.3          | 255.8          | 144.9  | 198.3          | 172.4          | 155.4          | 327.1          | 143.1          | 124.2          | 113.0          | 187.9          |
| tifi                             | 40       | 328.5          | 204.8 | 162.4          | 182.5          | 285.8          | 195.0          | 220.5          | 266.7          | 168.1          | 182.4          | 222.0          | 174.8          | 244.2          | 313.2          | 208.7          | 160.9          | 182.0          | 259.0          | 151.4  | 164.2          | 152.6          | 146.7          | 357.2          | 164.5          | 142.3          | 159.4          | 200.1          |
| 202 <sup>.</sup><br>Notification | 41<br>42 | 354.8<br>511.1 | 301.9 | 291.2<br>367.8 | 221.2<br>291.6 | 302.8<br>328.5 | 236.5<br>280.2 | 194.5<br>277.8 | 427.2<br>561.2 | 229.2<br>255.3 | 198.5<br>273.1 | 321.1<br>418.0 | 312.1<br>333.9 | 285.3<br>364.3 | 494.2<br>606.8 | 291.7<br>343.7 | 187.7<br>180.8 | 289.7<br>316.3 | 268.8<br>259.0 | 144.9  | 257.2<br>303.7 | 221.3<br>221.3 | 209.3<br>258.8 | 461.4<br>643.9 | 272.6<br>341.3 | 162.3<br>193.7 | 181.9<br>236.6 | 251.7<br>309.6 |
| _                                | 43       | 372.4          | 298.0 | 374.5          | 372.5          | 329.2          | 294.1          | 288.3          | 490.8          | 294.8          | 312.4          | 388.4          | 499.3          | 361.7          | 508.9          | 399.6          | 241.4          | 309.2          | 236.2          | 239.9  | 255.6          | 242.6          | 299.0          | 642.1          | 306.4          | 307.9          | 320.2          | 330.3          |
|                                  | 44       | 671.0          | 472.6 | 448.6          | 562.8          | 593.6          | 518.1          | 496.8          | 531.5          | 417.5          | 422.2          | 649.4          | 817.6          | 515.7          | 530.9          | 662.6          | 497.3          | 591.1          | 407.3          | 379.7  | 361.0          | 456.2          | 487.0          | 684.3          | 559.9          | 513.6          | 498.5          | 524.7          |
|                                  | 44<br>45 | 764.1          | 611.7 | 542.9          | 579.5          | 569.8          | 594.1          | 574.3          | 563.3          | 541.1          | 623.8          | 690.7          | 808.3          | 505.4          | 623.9          | 884.5          | 515.7          | 662.9          | 373.0          | 602.9  | 435.4          | 622.6          | 539.0          | 589.6          | 808.8          | 402.1          | 478.1          | 585.1          |
|                                  | 46       | 894.0          | 718.1 | 606.0          | 630.9          | 592.4          | 684.7          | 536.3          | 590.4          | 604.9          | 795.1          | 473.5          | 586.7          | 527.5          | 704.6          | 748.7          | 639.0          | 703.9          | 540.8          | 581.1  | 573.3          | 547.8          | 667.5          | 713.6          | 866.3          | 533.7          | 492.2          | 640.8          |
|                                  | 47       | 902.8          | 531.7 | 573.2          | 654.9          | 523.3          | 757.1          | 550.7          | 463.1          | 671.9          | 723.6          | 608.0          | 527.4          | 500.3          | 753.6          | 753.4          | 498.1          | 611.7          | 462.6          | 469.5  | 484.9          | 505.1          | 745.8          | 738.5          | 911.3          | 620.5          | 493.6          | 652.5          |
|                                  | 48       | 1076.7         | 539.5 | 596.7          | 743.6          | 550.3          | 755.1          | 615.8          | 595.1          | 872.8          | 757.8          | 815.8          | 586.7          | 513.1          | 672.8          | 834.9          | 542.5          | 758.3          | 594.6          | 637.5  | 655.4          | 659.2          | 843.6          | 717.0          | 941.8          | 667.2          | 737.9          | 717.8          |
|                                  | 49       | 714.9          | 455.5 | 566.4          | 636.3          | 486.8          | 745.1          | 488.3          | 499.0          | 777.5          | 654.0          | 746.2          | 474.3          | 407.9          | 467.3          | 602.1          | 358.6          | 598.8          | 496.9          | 555.4  | 350.1          | 402.8          | 636.8          | 651.6          | 761.5          | 523.0          | 519.6          | 618.5          |
|                                  | 50       | 683.3          | 446.3 | 494.0          | 726.5          | 457.9          | 910.3          | 555.7          | 586.3          | 714.6          | 672.2          | 649.4          | 596.1          | 551.6          | 587.2          | 753.4          | 377.8          | 700.4          | 480.6          | 546.4  | 426.1          | 381.5          | 606.1          | 747.1          | 665.8          | 527.6          | 598.9          | 693.3          |

**Figure 7:** Heat map of weekly incidence rates of confirmed COVID-19 cases per 100,000 population, by county, notified in Ireland for the 4<sup>th</sup> wave between week 26, 2021 and week 50, 2021

# Most likely transmission source of COVID-19 cases



Data are still being processed and are not yet available this week.

#### Hospitalisations, ICU admissions and deaths during waves 1 - 4



**Table 4:** Summary of hospitalisations, ICU admissions and deaths by age group and wave.

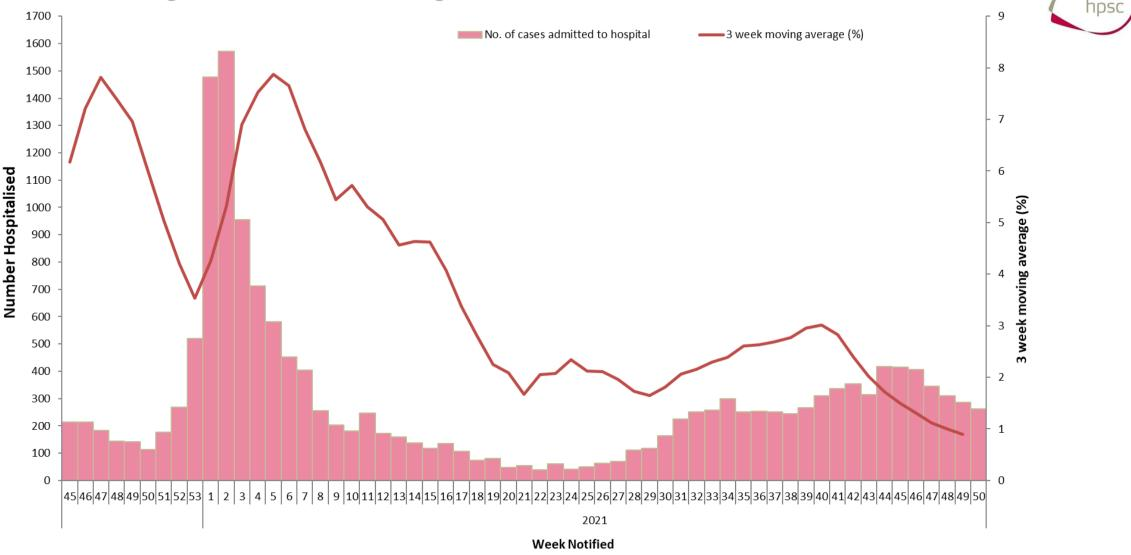
(This does not include 6 hospitalised cases for whom the age is unknown and 1 case who died for whom the age is also unknown)

| Age<br>group | Wave  | Number of cases | Number of cases hospitalised |      | Number of cases admitted to ICU | s<br>% admitted to ICU | Number of cases who died* | % deaths |
|--------------|-------|-----------------|------------------------------|------|---------------------------------|------------------------|---------------------------|----------|
|              | 1     | 19612           | 1522                         | 7.8  | 277                             | 1.4                    | 109                       | 0.6      |
|              | 2     | 39954           | 873                          | 2.2  | 79                              | 0.2                    | 29                        | 0.1      |
| <65 yrs      | 3     | 179381          | 4612                         | 2.6  | 570                             | 0.3                    | 273                       | 0.2      |
|              | 4     | 358612          | 3915                         | 1.1  | 424                             | 0.1                    | 150**                     | 0.04     |
|              | Total | 597559          | 10922                        | 1.8  | 1350                            | 0.2                    | 561                       | 0.1      |
|              | 1     | 6524            | 1803                         | 27.6 | 161                             | 2.5                    | 1421                      | 21.8     |
|              | 2     | 4229            | 962                          | 22.7 | 104                             | 2.5                    | 360                       | 8.5      |
| 65+ yrs      | 3     | 20928           | 5067                         | 24.2 | 401                             | 1.9                    | 2601                      | 12.4     |
|              | 4     | 27266           | 2670                         | 9.8  | 251                             | 0.9                    | 656**                     | 2.4      |
|              | Total | 58947           | 10502                        | 17.8 | 917                             | 1.6                    | 5038                      | 8.5      |

<sup>\*</sup> Deaths in confirmed cases only

<sup>\*\*</sup>Hospitalisations, ICU admissions, and deaths may be underestimated for recent weeks as the outcome may not yet have occurred or may not yet have been reported to CIDR.



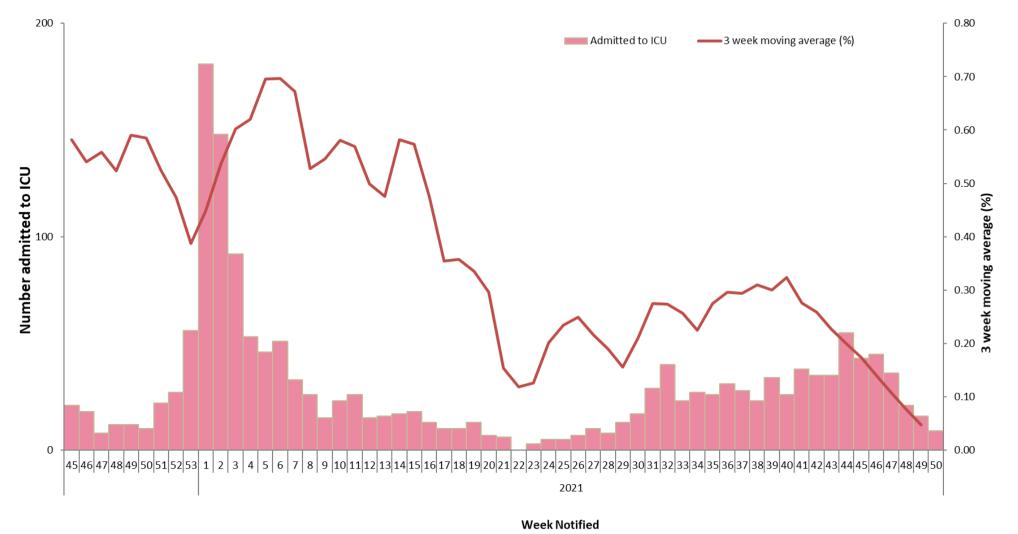


**Figure 9:** Number of hospitalised COVID-19 cases and 3 week moving average (%) of overall cases hospitalised in Ireland between week 45, 2020 and week 50, 2021 based on week of notification

<sup>\*</sup>Hospitalisations may be underestimated for recent weeks as the outcome may not yet have occurred or may not yet have been reported to CIDR.

### ICU admissions among COVID-19 cases during waves 3 and 4





**Figure 10:** Number of ICU admissions in COVID-19 cases and 3 week moving average (%) of ICU admissions of overall case numbers in Ireland between week 45, 2020 and week 50, 2021 based on week of notification

\*ICU admissions may be underestimated for recent weeks as the outcome may not yet have occurred or may not yet have been reported to CIDR.

# **Deaths among COVID-19 cases**



|  | Number | Percent |
|--|--------|---------|
| Total number of deaths                     | 5,874  |         |
| confirmed                                  | 5,600  | 95.3    |
| probable                                   | 98     | 1.7     |
| possible                                   | 176    | 3.0     |
| Number hospitalised who died               | 3,316  | 56.5    |
| admitted to ICU who died                   | 719    | 12.2    |
| not admitted to ICU who died               | 5,155  | 87.8    |
| Number of imported cases who died          | 17     | 0.3     |
| Number of HCWs who died                    | 19     | 0.3     |
| Number with underlying conditions who died | 4,978  | 84.7    |
| Males who died                             | 3,143  | 53.5    |
| M:F ratio                                  | 1.15   |         |
| Median age (years)                         | 82     |         |
| Mean age (years)                           | 80     |         |

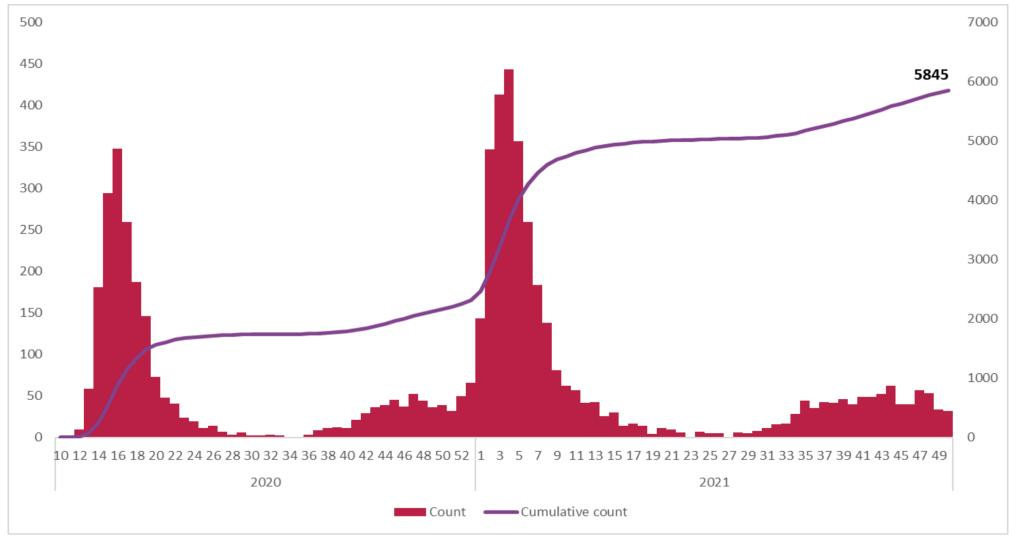
| Age group (years) | Female | Male | Total | Percent |
|-------------------|--------|------|-------|---------|
| <45 yrs           | 31     | 40   | 71    | 1       |
| 45-54 yrs         | 45     | 91   | 136   | 2       |
| 55-64 yrs         | 133    | 234  | 367   | 6       |
| 65-74 yrs         | 353    | 620  | 973   | 17      |
| 75-84 yrs         | 833    | 1128 | 1961  | 33      |
| 85+ yrs           | 1333   | 1030 | 2363  | 40      |
| Unknown           | 3      | 0    | 3     | 0       |
| Total             | 2731   | 3143 | 5874  | 100.0   |
| Percent           | 46.5   | 53.5 |       |         |

**Table 5:** Summary of deaths in all COVID-19 cases notified in Ireland between week 10, 2020 and week 50, 2021

**Table 6:** Number of deaths in all COVID-19 cases by sex and age group notified in Ireland between week 10, 2020 and week 50, 2021

#### **Deaths among COVID-19 cases**

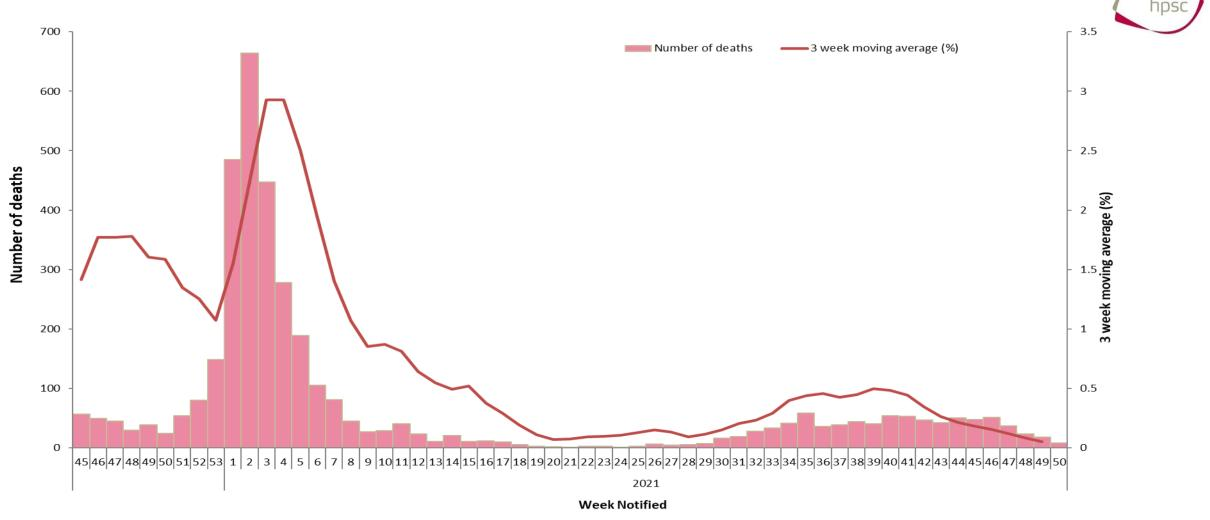




**Figure 11:** Total number of COVID-19 deaths notified in and cumulative number by week of death, cases with a date of notification from 01/03/2020 to 18/12/2021. Date of death reported for 5,845 of deaths.

<sup>\*</sup>Deaths may be underestimated for recent weeks as the outcome may not yet have occurred or may not yet have been reported to CIDR.

# Deaths among COVID-19 cases during waves 3 and 4



**Figure 12:** Number of deaths in confirmed COVID-19 cases and 3 week moving average (%) of deaths of overall case numbers in Ireland between week 45, 2020 and week 50, 2021 based on week of notification\*

<sup>\*</sup>Deaths may be underestimated for recent weeks as the outcome may not yet have occurred or may not yet have been reported to CIDR.

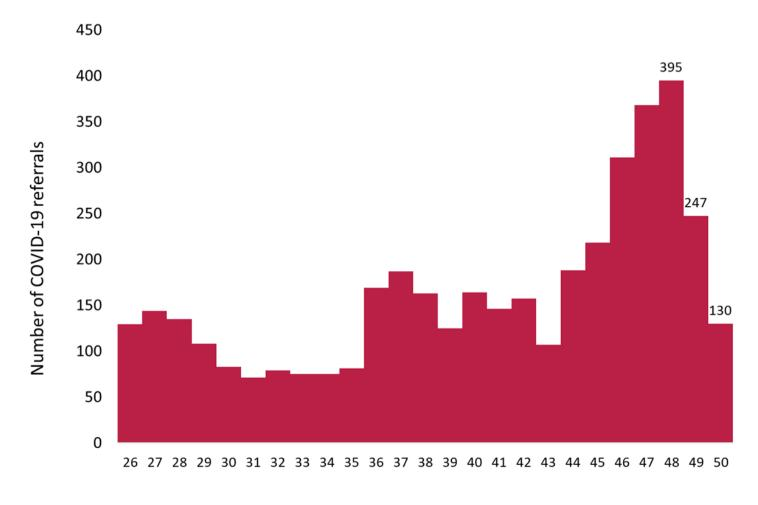
#### **Sentinel GP referrals for COVID-19 testing**









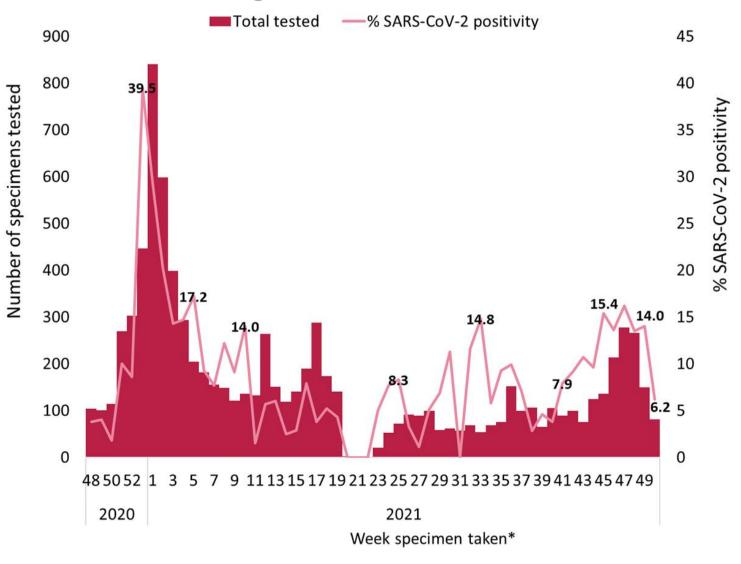


Week of GP consultation

Figure 13: Number of sentinel GP COVID-19 referrals by week of consultation, week 26, 2021 – week 50, 2021

\*Sentinel GP ILI consultation rates are reflecting community COVID-19 incidence AND changes to health seeking behaviour regarding use of online COVID-19 test booking systems. GP consultations for week 49 2021 may also have been impacted by storm Barra.

#### **Sentinel GP referrals for COVID-19 testing**





<sup>\*</sup>Including laboratories under the clinical governance of the NVRL

Please note, from week 19-23 2021, the GP sentinel virology data were incomplete due to the HSE cyber-attack



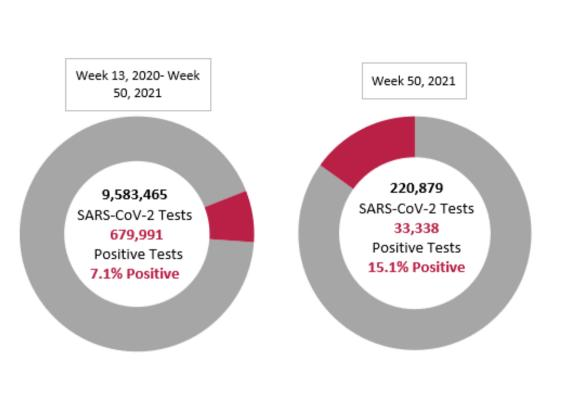


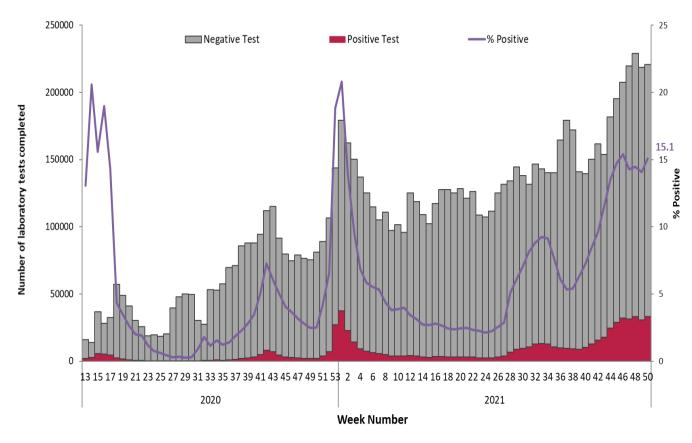




### **Laboratory testing for SARS-CoV-2**







**Figure 15a**: Number of SARS-CoV-2 tests and positive tests\* in Ireland between week 13, 2020 and week 50, 2021

**Figure 15b:** Number of SARS-CoV-2 negative and positive tests\* completed in Ireland between week 13, 2020 and week 50, 2021

<sup>\*</sup>Positive tests refers to all positive specimens and includes duplicates and individuals who were retested

#### Please refer to the Health Protection Surveillance (HPSC) website for specific reports on



- 14 Day report epidemiology of COVID-19 in Ireland
- Outbreaks/clusters in Ireland COVID-19 weekly report
- Weekly report on COVID-19 deaths reported in Ireland
- SARS-CoV-2 wastewater surveillance programme weekly reports
- Healthcare Workers COVID-19 cases in Ireland monthly reports
- Weekly reports on vaccination status of COVID-19 deaths and cases admitted to ICU
- Epidemiology of COVID-19 in Ireland cases aged 0-18 years

#### **Acknowledgements**

Sincere thanks are extended to all those who are participating in the collection of data and reporting of data used in these reports. This includes the HSE COVID-19 Contact Management Programme (CMP), staff in ICU units, notifying clinicians, laboratory staff, public health doctors, nurses, surveillance scientists, microbiologists and administrative staff.

Report prepared by COVID-19 Epidemiology Team, HPSC

#### **Technical Notes**



#### 1. Data Source

- Data are based on statutory notifications and were extracted from Computerised Infectious Disease Reporting (CIDR) system and the HSE COVID care tracker. Data are provisional and subject to ongoing review, validation and update. As a result, figures in this report may differ from previously published figures.
- Slide with Laboratory testing for SARS-CoV-2 data provided by Deloitte Ireland LLP

#### 2. Epidemiological date

 Epidemiological date is based on the earliest of dates available on the case and taken from date of onset of symptoms, date of diagnosis, laboratory specimen collection date, laboratory received date, laboratory reported date or event creation date/notification date on CIDR. By using this date rather than event creation/ notification date, adjusts for any delays in testing/notification. Further information on epidemiological dates and weeks can be found on the HPSC website.

#### 3. Population data

Population data were taken from Census 2016. Data were aggregated into the following age groups for the analysis: 0-4 years, 5-12 years, 13-18 years, 19-24 years, 25-34 years, 35-44 years, 45-54 years, 55-64 years, 65-74 years, 75-84 years and ≥ 85 years.